
AROUNDTOWN SA

H1 2021 FINANCIAL RESULTS



AUGUST 2021











TABLE OF CONTENTS



1

2

HIGHLIGHTS

OPERATIONS & PORTFOLIO

3

4

FINANCIAL RESULTS

GUIDANCE

5

APPENDIX



HALF YEAR BUSINESS AND FINANCIAL HIGHLIGHTS

Guidance confirmed



TOP & BOTTOM LINE

<u>€458m</u>

Net rental income (NRI)

+0.8% LFL excl. hotels

-0.7% LFL incl. hotels
Jun 2021

€172m / €247m

FFO I / FFO I before Covid adjustment -26% YOY / -8% YOY

€0.15

FFO I per share

FINANCIAL DISCIPLINE

€3.2bn

Cash and liquid assets

€16.1bn / 81% of rent

Unencumbered investment properties

<u>33%</u>

Low LTV

BBB+/Stable

Credit rating by S&P, reaffirmed in Dec 2020

CONSERVATIVE DEBT PROFILE

<u>5.8y</u>

Long average debt maturity

1.4%

Low cost of debt

97%

High interest hedge ratio

3x

Liquidity covering debt maturities in the next 3 years

CAPITAL RECYCLING UPDATE H1 2021





...ABOVE BOOK VALUE, VALIDATING PORTFOLIO VALUATIONS...

... FUNDING SHARE BUYBACKS AT A DISCOUNT AND DEBT REPAYMENTS



H1 2021 DISPOSALS OF APPROX. €1.1BN

+51%

Margin over cost value

€187m bought back as of Aug 20th (37% of the €500m program announced in March 2021), at a discount of over 30% to EPRA NTA



23x

Average rent multiple

26x 23x Confice Confic

+3%

Margin over book value

23x Hotel 17x Retail Disposing above book value and buying back below NAV creates shareholder value as seen during 2020 and is an alternative to acquisitions, allowing AT to reinvest into its own portfolio at a higher quality after the disposal of non-core and mature assets



STRONG LOCATIONS & PROPERTY QUALITY ARE KEY TO SUCCESS & STABILITY OF THE PORTFOLIO



GERMANY & THE NETHERLANDS: 85% OF THE PORTFOLIO

Well-diversified across top tier cities with a focus on central locations

Additionally 8% in the capital cities of other European countries, 28% in other cities*

(London, Paris, Brussels, Edinburgh, Dublin, Rome, Vienna, Prague, Warsaw) (*other cities such as Wiesbaden/Mainz/Mannheim, Essen, Hannover, Halle, cities across Benelux, etc.)

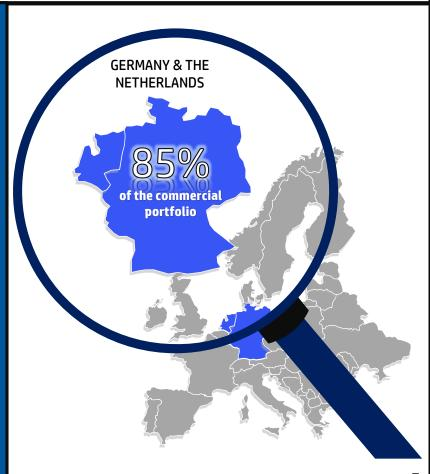
>25% of EU's GDP & Home of EU's 8/15 largest metropolitans by GDP

64% in Germany's and the Netherlands' top cities

(Berlin, Frankfurt, Munich, Cologne, Dusseldorf, Hamburg, Stuttgart, Leipzig, Dresden, Amsterdam, Rotterdam, Utrecht, the Hague)

Among the lowest unemployment rates & Debt/GDP levels in the EU AAA sovereign credit rating

AT's Top 4 office cities: Berlin, Munich, Frankfurt and Amsterdam have a GDP of €0.8 trill. 1) from multiple indust<u>ries</u>



HIGH DIVERSIFICATION



DIVERSIFICATION

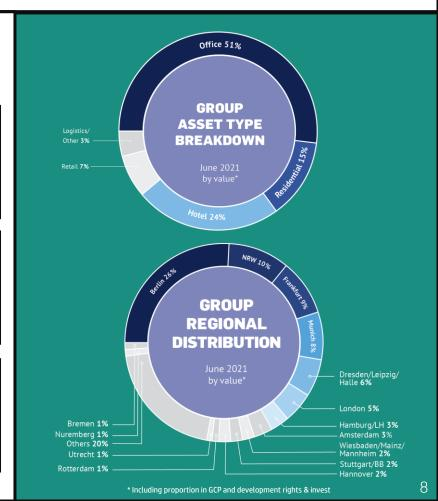
ASSET TYPE

TENANT & INDUSTRY

66% / 24% Office & Residential / Hotel High tenant & industry diversification with no dependency

Strong diversification among asset types with diverse fundamentals

Each location has distinct key demand drivers, supporting industry diversification of tenants



DEFENSIVE PORTFOLIO WITH STRONG TENANT STRUCTURE



Limited dependency on single tenants: Top 10 Tenants: less than 20% of rental income Large tenant base of approx. 3,500 tenants is further supported by highly granular German residential

Tenant base is highly diversified across wide range of industries

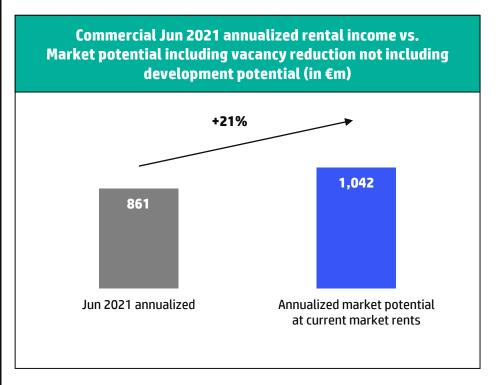
High tenant quality



JUN 2021 Portfolio by asset type	Investment property (€m)	Lettable area (k sqm)	EPRA Vacancy	Annualized net rent (€m)	In-place rent/sqm (€)	Value/sqm(€)	Rental Yield	WALT (years)
Office	11,478	3,733	11.2%	467	11.2	3,075	4.1%	4.7
Hotel	5,461	1,754	3.9%	291	14.2	3,114	5.3%	17.0
Retail	1,568	693	10.4%	78	10.1	2,262	5.0%	4.9
Logistics/Other	472	523	12.3%	25	4.6	902	5.3%	5.1
Development rights & Invest	1,920							
Total	20,899	6,703	8.9%	861	11.5	2,831	4.5%	8.9

COMMERCIAL PORTFOLIO: UPSIDE POTENTIAL AS A DOWNSIDE PROTECTION





Large upside potential from rent increases to market levels will act as a buffer against a downside scenario

Long lease terms with a WALT of 8.9 years

Value upside: conservative valuations with current values at less than half of replacement costs

GERMAN & DUTCH OFFICE MARKET – RESILIENT DURING THE PANDEMIC



Take-up recovered by 20% compared to the dip during the pandemic. Vacancy, albeit slightly increased, is historically low





Rents and values were
stable during the
pandemic driven by solid
demand and large
undersupply





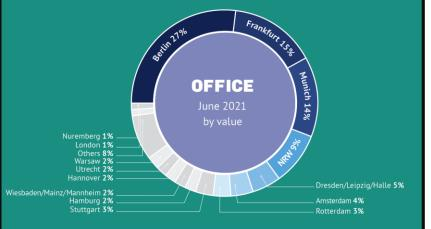
Source: BNP Paribas Real Estate, Bloomberg, Colliers International. Germany Top 8 according to BNP Paribas: Berlin, Cologne, Dusseldorf, Essen, Frankfurt, Hamburg, Leipzig and Munich. Germany Big 7 according to BNP Paribas: Berlin, Cologne, Dusseldorf, Frankfurt, Hamburg, Munich and Stuttgart. 2007 vacancy does not include Cologne, Essen & Leipzig. 2012 & 2016 vacancy does not include Essen & Leipzig.

OFFICE PORTFOLIO – WELL-LOCATED IN TOP TIER CITIES OF GERMANY AND THE NETHERLANDS



OFFICE: 51% of the Group portfolio

FOCUS ON CENTRAL LOCATIONS OF TOP TIER CITIES



WELL-DIVERSIFIED

No dependency on a single location, single tenant, single asset or single industry

LONG WALT

Diversified lease structure with 4.7 years WALT

STRONG TENANT INDUSTRY BASE

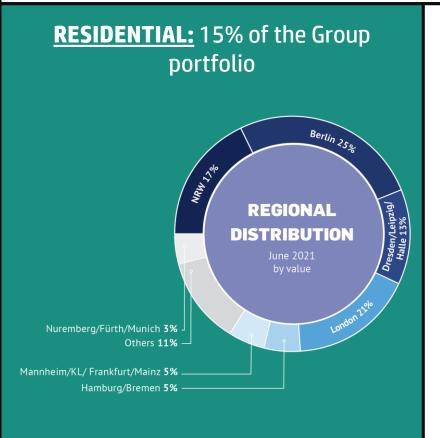
>45% of rents from Governmental, Insurance & Banking, IT, Health Care, Energy, Infrastructure, Telecomm. & Professional services

DIVERSE TENANT BASE

Largest office tenant segment: public sector (29%).Strong top tenants, such as German & Dutch Government, Deutsche Bundesbank, Siemens, Deutsche Bahn, Orange, Allianz etc.

RESIDENTIAL PORTFOLIO





RESILIENCE DURING THE
COVID-19 PANDEMIC
RESULTING IN VALUE
UPLIFT AND STRONG
DISPOSAL GAINS

2% like-for-like net rent growth, decreasing vacancy and practically unaffected from Covid. Portfolio value grew 2% with only part of the portfolio revalued. GCP additionally disposed non-core assets at a gain of 13% above book value.

CONSOLIDATION IN Q3 AS
AROUNDTOWN REACHED
DE FACTO CONTROL OVER
GCP

GCP will be fully consolidated starting from Q3 2021 due to AT reaching de facto control. The de facto control creates a stronger position for AT over a portfolio of the strongest real asset class in Europe. As both companies have complimentary capital and funding structures leverage and debt metrics are not expected to change materially.

HOTEL PORTFOLIO





RECOVERY EXPECTATION: UNCERTAINTY REMAINS



Business & international travel not expected to recover in 2021 and only partially in 2022

H1 collection rate:

34%1

Impacted by full lockdown until mid-May for UK and June for Germany.

July collection rate:

45%

Increased levels due to lifting of lockdown and strong recovery of domestic leisure travel during summer holiday season.

ASYMMETRIC RECOVERY OF DEMAND DRIVERS

FASTEST RECOVERY FROM DOMESTIC LEISURE TRAVEL

Domestic leisure saw a strong recovery during the summer months supported by the holiday season and international travel restrictions and uncertainties.

ON RECOVERY OF BUSINESS
AND INTERNATIONAL TRAVEL

Business travel depends on corporate travel policies and planning is impacted by uncertainties and infection rates. International business and leisure travel is expected to recover last due to uncertainties regarding travel restrictions, infection rates and quarantine obligations.

TIMING OF FULL RECOVERY
DIFFERS BY REGION

Full recovery to pre-pandemic levels expected by 2023 for Germany and 2024 for UK with domestic leisure recovery one year prior.

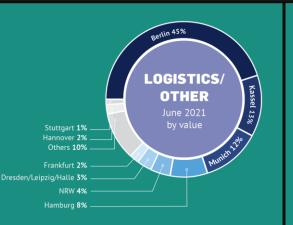
Source: Tourism Economics, European Tourism: Trends & Prospects; McKinsey & Company, Perspectives on European Tourism Recovery

LOGISTICS AND RETAIL PORTFOLIO



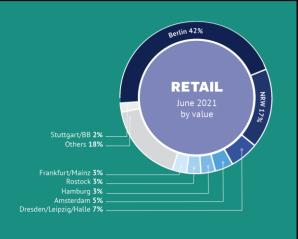
of the Group portfolio

5.1y WALT



RETAIL: 7% of the Group portfolio

4.9y WALT



REDUCED SHARE

RESILIENT TO COVID-19

IMPACTS

Reduced from 7% in March 2020 due to disposals above book value

Logistics markets recorded very strong demand during 2020 & 2021

REDUCED SHARE

ESSENTIAL GOODS RETAIL

& GROCERY-ANCHORED

WERE RESILIENT DURING

THE PANDEMIC

Reduced from 9% in March 2020 due to disposals above book value

Over 40% of the portfolio is essential goods – (grocery-anchored, pharmacies, drugstores, etc). Groceryanchored: mainly long-leased retail boxes such as EDEKA, Netto, Rewe, Penny, Lidl and Kaufland



VALUE POTENTIAL

STRONG MARKET DEMAND + SCARCITY OF LAND

 Value of building rights increased significantly in central locations in top tier cities.

IDENTIFYING THE POTENTIAL

- Identifying underutilized land, building rights & conversion optionality in the existing portfolio primarily in top tier prime locations, in cities such as Berlin, Frankfurt, Munich & Stuttgart etc.
- A dedicated and experienced team analyses the portfolio and identifies potential building rights or conversion of use and materializes these rights into actual sellable permits or ready for actual development.

VALUE EXTRACTION

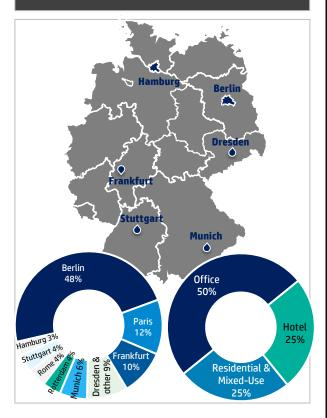
STRATEGY

- SELL: Identify and lift potential, obtain permits, crystalize gains through disposals
- DEVELOP: In selective top tier locations at low risk:
 e.g. through long-term pre-let with strong tenants
- The capex team is not executing the construction itself but is tendering, supervising and monitoring external parties who execute the plans.
- The development portfolio is 6% of the total assets.

USED OPPORTUNITY TO ACCELERATE REPOSITIOING PROJECTS

 The restrictions imposed by the lockdowns provided AT the opportunity to accelerate refurbishments, on the back of higher leases, bringing forward large projects initially planned for future years, which will result in higher rents and returns once the works are completed.

STRONG LOCATIONS AND ASSET TYPES

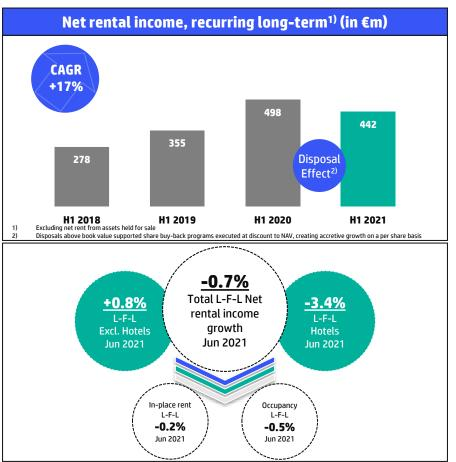




PROFIT AND LOSS

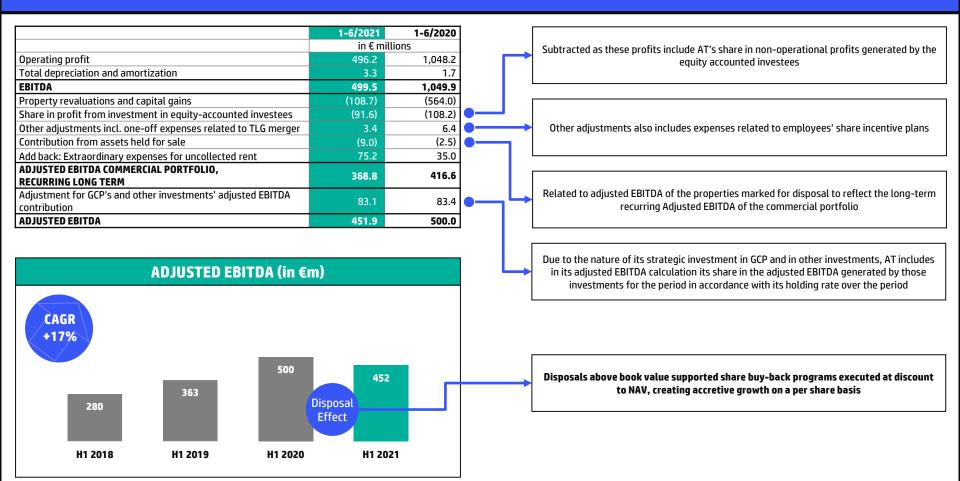


	1-6/2021	1-6/2020
	in € millions	
REVENUE	541.4	588.3
RECURRING LONG-TERM NET RENTAL INCOME	442.2	497.7
PROPERTY REVALUATIONS AND CAPITAL GAINS	108.7	564.0
Share in profit from investment in equity-accounted investees	91.6	108.2
Property operating expenses, excluding extraordinary expenses for uncollected rent	(142.9)	(150.4)
Extraordinary expenses for uncollected rent	(75.2)	(35.0)
Administrative and other expenses	(27.4)	(26.9)
OPERATING PROFIT	496.2	1,048.2
Finance expenses	(80.8)	(98.9)
Other financial results	(1.5)	(99.7)
Current tax expenses	(38.8)	(45.6)
Deferred tax expenses	(13.0)	(177.7)
PROFIT FOR THE PERIOD	362.1	626.3
Basic earnings per share (in €)	0.25	0.36
Diluted earnings per share (in €)	0.25	0.36



ADJUSTED EBITDA

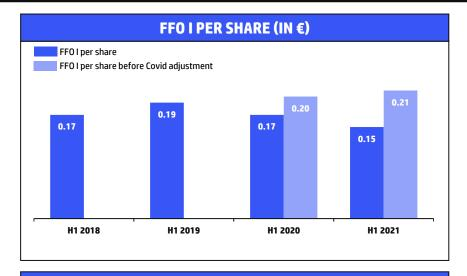


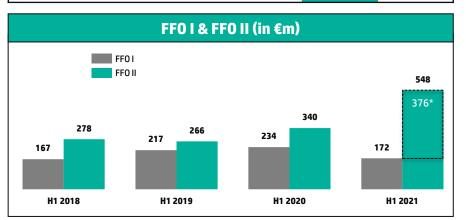



FF0 | & FF0 ||



	1-6/2021	1-6/2020
	in € m	illions
FFO I COMMERCIAL PORTFOLIO, RECURRING LONG-TERM	192.6	211.4
Adjustment for GCP's and other investments' FFO contribution	54.6	57.1
FFO I BEFORE COVID ADJUSTMENT	247.2	268.5
Extraordinary expenses for uncollected rent	(75.2)	(35.0)
FFO I	172.0	233.5
FFO I PER SHARE	0.15	0.17
FFO I PER SHARE BEFORE COVID ADJUSTMENT	0.21	0.20

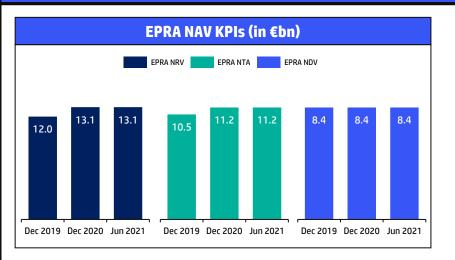


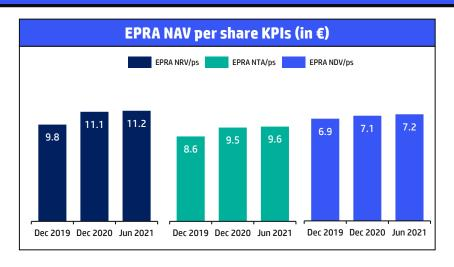




EPRA NAV KPIS



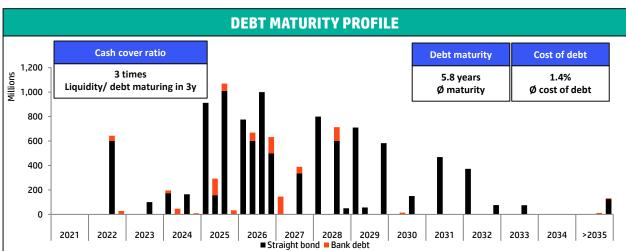


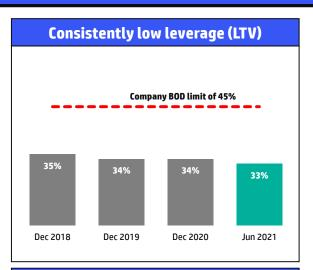



in € millions unless otherwise indicated	EPRA NRV	EPRA NTA	EPRA NDV
Jun 2021	13,113.4	11,221.5	8,371.8
Jun 2021 per share (in €)	11.2	9.6	7.2
Per share growth (dividend adjusted)	3%	3%	5%
Per share growth	1%	1%	1%
Dec 2020	13,093.9	11,187.4	8,354.9
Dec 2020 per share (in €)	11.1	9.5	7.1

CONSERVATIVE CAPITAL STRUCTURE

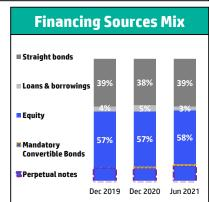


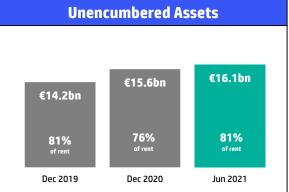














2021 GUIDANCE CONFIRMED



	FY 2021 GUIDANCE
FFO I (in € million)*	340 - 370
FFO I per share (in €)*	0.29-0.31
Dividend per share (in €)	0.22-0.24

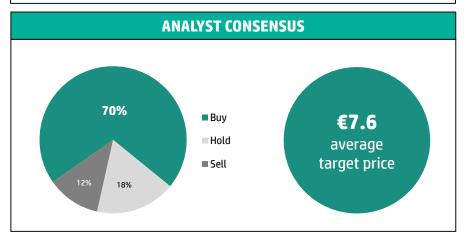
^{*} previously defined as FFO I after perpetual, Covid adjusted

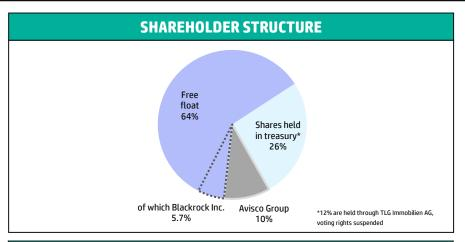


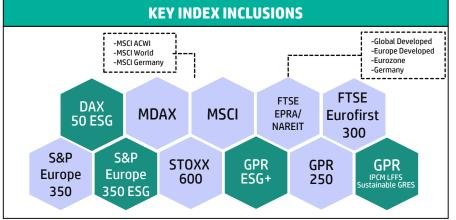
SHARE INFORMATION



THE SHARE			
Placement	Frankfurt Stock Exchange (Prime Standard)		
Incorporation	Luxembourg		
First equity issuance	13.07.2015 (€3.2 per share)		
Number of shares (basic)	1,537,025,609		
Number of shares, base for share KPI calculations (excluding suspended voting rights and including the conversion impact of mandatory convertible notes)	1,176,893,767 (As of 20.08.2021)		
Symbol (Xetra)	AT1		
Market cap 24.08.2021	€10.4 bn (€6.75 share price)		







COMMERCIAL INVESTMENT PROPERTIES



JUN 2021 Portfolio by asset type*	Investment property (€m)	Lettable area (k sqm)	EPRA Vacancy	Annualized net rent (€m)	In-place rent/sqm (€)	Value/sqm (€)	Rental Yield
Office	11,478	3,733	11.2%	467	11.2	3,075	4.1%
Hotel	5,461	1,754	3.9%	291	14.2	3,114	5.3%
Retail	1,568	693	10.4%	78	10.1	2,262	5.0%
Logistics/Other	472	523	12.3%	25	4.6	902	5.3%
Development rights & Invest	1,920						
Total	20,899	6,703	8.9%	861	11.5	2,831	4.5%
JUN 2021 Portfolio by Region*	Investment property (€m)	Lettable area (k sqm)	EPRA Vacancy	Annualized net rent (€m)	In-place rent/sqm (€)	Value/sqm (€)	Rental Yield
Berlin	4,562	1,082	7.7%	157	12.8	4,217	3.4%
NRW	1,892	821	10.3%	93	10.3	2,303	4.9%
Frankfurt	1,818	493	13.8%	71	13.9	3,686	3.9%
Munich	1,787	553	7.9%	52	7.9	3,234	2.9%
Dresden/Leipzig/Halle	959	452	5.3%	52	9.8	2,121	5.4%
Amsterdam	621	158	10.4%	26	14.1	3,938	4.1%
Hamburg/LH	575	244	6.1%	30	10.8	2,357	5.2%
London	547	102	8.6%	27	25.2	5,380	5.0%
Wiesbaden/Mainz/Mannheim	416	154	8.3%	21	11.9	2,708	5.1%
Stuttgart/BB	384	149	9.6%	19	12.0	2,573	5.0%
Hannover	364	188	11.7%	16	8.2	1,929	4.4%
Rotterdam	258	100	4.9%	16	13.3	2,588	6.4%
Utrecht	216	93	15.0%	12	11.6	2,320	5.5%
Other	4,580	2,114	8.4%	269	11.5	2,167	5.9%
Development rights & Invest	1,920						
Total	20,899	6,703	8.9%	861	11.5	2,831	4.5%





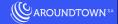
90% of the commercial portfolio is located in top tier neighborhoods:
Charlottenburg, Wilmersdorf,
Mitte, Kreuzberg, Friedrichshain,
Lichtenberg, Schöneberg,
Neukölln, Steglitz and Potsdam

Strongly benefiting from the unique dynamics & growth of Berlin's most in demand neighborhoods, business areas & tourist centers

10% of the commercial portfolio is well located primarily in Spandau, Reinickendorf, Hellersdorf/Marzahn & Treptow/Köpenick



STRATEGIC TOP TIER HOTELS IN STRONG LOCATIONS WITH FASTER RECOVERY POTENTIAL



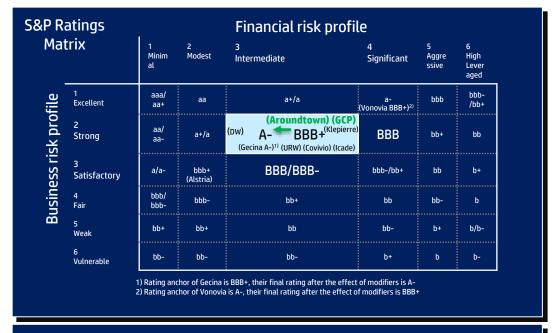
Hotel	Rooms	Brand
Hilton Berlin Gendarmenmarkt Prime Center	601	Hilton HOTELS & RESORTS
Bristol Berlin Ku'damm Prime Center (ex-Kempinski)	301	HOTEL BRISTOL BERLIN
Die Welle H-Hotels Berlin Alexanderplatz	624	H-Hotels.com
InterContinental Frankfurt Prime Center	473	INTERCONTINENTAL.
Hilton London Hyde Park Prime Center	132	Hilton HOTELS & RESORTS
Marriott Conference Hotel Paris City Center	757	Marriott, HOTELS-RESORTS-SUITES
Steigenberger Hotel Cologne Prime Center	305	STEIGENBERGER HOTELS & RESORTS

Hotel	Rooms	Brand
Crowne Plaza Berlin Prime Center Potsdamer Platz	256	CROWNE PLAZA
NH Hotel Dortmund Prime Center	190	TH
Novum Winters Berlin Checkpoint Charlie	170	III NOVUM
Steigenberger Hotel de Saxe Dresden Prime Center	185	STÉIGÉNBERGEI
AC by Marriott Berlin Mitte	130	Marriott
Moxy by Marriott Berlin Mitte	101	HOTELS- RESORTS- SUITES
Davos Promenade Hotel	100	SEEHOF
Ex-Sheraton Brussels Prime Center	533	(S)
Sheraton Rome	640	Sheraton
Hilton London Chelsea	172	$\overline{\mathbf{A}}$
Hilton Edinburgh Royal Mall Prime Center	211	Hilton
Hilton Dublin Prime Center	324	HOTELS & RESORTS
Resorthotel Schwielowsee Berlin- Potsdam	155	
DoubleTree by Hilton London Center Angel/King's-Cross	373	DOUBLETREE Hiltor
Hyatt Regency Paris Airport Charles de Gaulle	388	HYATT REGENCY
Berlin Holiday Inn City East	473	H
Essen Holiday Inn Prime City Center	168	Holiday Inn
Sheraton Hotel Hannover Business District	147	Sherator

Hotel	Rooms	Brand
Mark Apart Berlin Prime Center Ku'damm	120	
InterCity Hotel Dresden City Center	162	InterCity Hotel
Marriott Hotel Leipzig Prime Center	239	<u> Marriott</u>
Schlosshotel Grunewald Charlottenburg Berlin	54	
Radison Blu Prime Center Baden-Baden	162	Radisson
Mercure Munich Conference Center Messe	167	Mercure
lbis Munich Conference Center Messe	137	ibis
Center Parcs (7 locations)	ca.5,000	Centér Parcs
Berlin Prime Center Mitte Rosa-Luxemburg-Platz	95	
Seminaris Campus Hotel Berlin	186	≨ SEMINARIS
Wyndham Garden Düsseldorf Prime Center Königsallee	82	WYNDHAM GARDEN HOTELS
Hotel Im Wasserturm Cologne Prime Center	88	Arriving Section Vision Co.
Ibis Berlin Alexanderplatz	61	ibis
Melia Munich Hotel Munich Messe	134	MELIA HOTELS
Penta Hotels (17 locations)	ca. 2,500	PENTA HOTELS
Mercure Liverpool Prime Center Hotel	225	Mercure
Berlin - Müggelsee	176	
Manchester City Center Hotel	228	

HIGHEST RATED GERMAN COMMERCIAL REAL ESTATE COMPANY







Financial policy:

Strive to achieve A global rating in the long term

LTV limit at 45%

Debt to debt-plus-equity ratio at 45% (or lower) on a sustainable basis

Maintaining conservative financial ratios with strong ICR

Unencumbered assets above 50% of total assets

Long debt maturity profile

Good mix of long term unsecured bonds & nonrecourse bank loans

Dividend distribution of 75% of FFO I per share

AROUNDTOWN BOND COVENANTS



- ✓ Each of the bond covenants is met with a significant headroom. Internal financial policy is set at stricter levels
- ✓ ECB eligibility: Bonds issued under the EMTN Programme (Listed in the EU)*
- ✓ The bonds are unsecured and have the below covenant package:

Overview of Covenant Package

Covenant Type		EMTN programme covenants	Current (Jun 2021)
1 Limitation on Debt		✓	✓
	Total Debt / Total Assets	<=60% ⁽¹⁾	30%
2	Limitation on Secured Debt	✓	✓
	Secured Debt / Total Assets	<=45% ⁽²⁾	-8% (Liquidity is larger than secured debt)
3	Maintenance of Unencumbered Assets	✓	✓
	Unencumbered Assets/Unsecured Debt	>= 125% ⁽³⁾	309%
4	Maintenance of Coverage Ratio	✓	✓
	Adjusted EBITDA / Net Cash Interest	>=1.8x	5.6x
5	Change of Control Protection	✓	✓

Notes: 1) Total Net Debt / Total Net Assets

2) Socured Not Dobt / Total Accets

Net Unencumbered Assets / Net Unsecured Indebtedness

EQUITY ANALYST RESEARCH COVERAGE AND SHARE PERFORMANCE

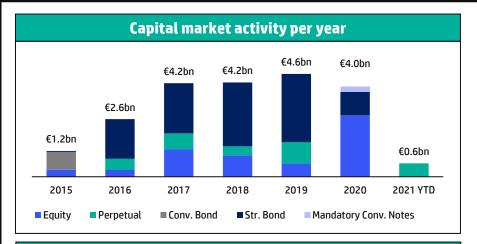






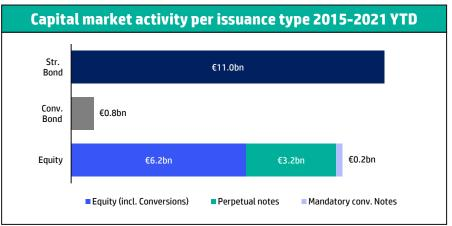
CAPITAL MARKET ACTIVITY







- ✓ AT has been the largest listed European RE capital market issuer in 2016, 2017, 2019, as well as sharing the top place in 2020.
- ✓ Issuances via different instruments and different currencies, with currency hedges to Euro in place, demonstrate AT's broad and diverse investor base as well as strong demand to AT's instruments. These not only provide diversification of the investor base but also eliminate dependency on any single markets, instruments or currencies. Currency risk is hedged through swap agreements to Euro. Majority of the issuances were under EMTN programme which facilitates this diversity and flexibility







COMMITTMENT TO ESG





CLEARLY SET TARGETS



SOCIALLY RESPONSIBLE



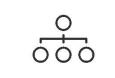
HIGH LEVEL OF GOVERNANCE



Reduce GHG emission



Strong commitment to maintain high tenant satisfaction



Management oversight from Board of Directors (BoD)



Reduce water consumption and maintain high water quality



Increase employee retention and training opportunities



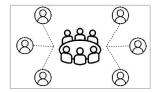
67% of BoD is independent/non executive & 33% members are female



Create waste awareness to reduce waste production and increase recycling



Pro-actively engage with & support local communities of portfolio's location



BoD is supported by various committees with higher level of oversight for special topics

For more details, please click here

For more details, please click here

For more details, please click here

AT'S ESG TARGET SET OVERVIEW



FOCUS AREAS

ISSUES



TARGETS

Tenants

Customer satisfaction Customer health & safety



• Remain an industry leader in the area of tenant-orientated customer service Continually increase tenant satisfaction

Employees



& safety Diversity & equal









- Become a health & wellbeing certified office by 2025
- Maintain staff turnover at or below the national average

Environment



Energy & Emissions Climate change adaption Waste & Water











· Reduce water consumption to what is strictly necessary; maintain high level of water quality and lower

Reduce the total amount of waste produced and the amount of waste not disposed of through recycling

Society



Community investment
















Governance



Data protection Fair business





- All construction project processes to be monitored according to a internal "traffic light" system
 Maintain zero tolerance towards compliance violations
- · Ensure that all personal data stored and/or processed in the course of the Group's operations is
- increase the number of supplier audits and maintain zero human rights violations in the supply chain

ESG – ENVIRONMENT PART 1: CONSERVING ENERGY MEASURES, REDUCING CARBON FOOTPRINT WARDUNDTOWN**



GHG EMISSION REDUCTION (SCOPE 1, 2 & 3)



Replacing/upgrading fossil fuel heating systems and switching to climate neutral energy providers



Energy Investment Program: installation of PV's, CHP/CCHP, EV charging stations, smart meters, Al technology

ENERGY INVESTMENT PROGRAM







Tenant incentives through green lease elements



Energy efficient facilities







GREEN BUILDING CERTIFICATIONS



Building upgrades with the goal to receive green building certifications (DGNB, LEED, BREEAM). Pilot project started in the NL to get the Dutch portfolio certified



Development/major refurbishments: Aimed to build for certification eligibility

SELECTED PORTFOLIO CERTIFICATIONS









DEVELOPMENT - EXPECTED CERTIFICATIONS









WATER CONSUMPTION

WASTE MANAGEMENT



Remote water meters create awareness, influence tenant behavior, detect water leaks and unusual water usage

Water-saving sanitary facilities



Efficiently incentivized in Germany and other locations of portfolio (no charge for recycling and paper)

Exploring potential to further optimize waste and operational costs through waste management systems



Aroundtown Foundation







Local partnerships

AT focuses on establishing productive partnerships with local stakeholders to ensure that corporate activities are aligned to the tenants and communities

Around a dozen of charities across portfolio's locations, working in close contact with local partners such as SOS Kinderdorf Berlin, Tafel e.V., Die Arche e.V., Kältebus Berlin, Horizont e.V., etc.

Local projects aimed at eliminating child poverty, improving child and youth education & healthcare, providing solidarity to the ethnic minorities, helping the homeless community & socially disadvantaged families, etc.



HOLISTIC TENANT MANAGEMENT APPROACH

ENGAGEMENT

AVAILABILITY

POLICY

ENFORCEMENT









Tailor-made approach, customized leases, balancing tenants' and the Company's requirements

24/7 tenant support

Finalizing new tenant policy which sets standardized goals and ensures commitment of all parties involved

Main tool to monitor and enforce tenant satisfaction, Annual tenant surveys



Goal to become top employer in commercial real estate to attract best new talent



TRAINING

Employee training programs to ensure knowledge sharing and increasing the skill pool



COLLABORATION

Dynamic & open corporate culture, fostering personal development and collaboration



RETENTION

Employee retention program to reduce knowledge drain



EMPLOYEE SATISFACTION SURVEY



DIVERSITY & ANTI-DISCRIMINATION POLICY

Among 380 global companies in the Bloomberg Diversity Index



HEALTH, SAFETY & SECURITY

Well-being of employees, fitness center at HQs, cyber security measures

Target: Attractive employer who maintains a strong employee base at a low turnover rate with an open culture leaving no room for discrimination



BOARD OF DIRECTORS – 4/6 MEMBERS ARE INDEPENDENT/NON-EXECUVITE & 2/6 ARE FEMALE

DIVERSE MIX OF PROFESSIONALS WITH STRONG & LONG EXPERIENCE, FOCUS ON REAL ESTATE INDUSTRY & FINANCING



FRANK ROSEEN - EXECUTIVE DIRECTOR

HIGHLY EXPERIENCED WITH A TRACK RECORD OF 30 YEARS IN THE REAL ESTATE INDUSTRY. HELD VARIOUS SENIOR MANAGEMENT POSITIONS, INCLUDING, CEO OF GERMANY & CENTRAL EASTERN EUROPE OF GE CAPITAL AND REAL ESTATE. MBA



MARKUS LEININGER- INDEPENDENT DIRECTOR

FORMER SENIOR BANKER WITH A FOCUS ON FINANCING, PRIVATE EQUITY AND REAL ESTATE. SERVED AS HEAD OF OPERATIONS WITH EUROHYPO AG AND RHEINHYP AG (COMMERZBANK) AND A MEMBER OF THE ADVISORY BOARD AND INVESTMENT COMMITTEE OF REVETAS CAPITAL ADVISORS. *DIPLOMA IN B.A.*



JELENA AFXENTIOU – EXECUTIVE DIRECTOR

SINCE 2011 IN THE MANAGEMENT OF AROUNDTOWN AND ITS SUBSIDIARIES AND HAS 20 YEAR OF EXPERIENCE IN THE REAL ESTATE AND THE HOTEL BUSINESS, SPECIALIZING IN FINANCE AND ACCOUNTING. MBA



SIMONE RUNGE-BRANDNER - INDEPENDENT DIRECTOR

HER PAST POSITIONS INCLUDE DEAL MANAGER (DIRECTOR) AT UBS
DEUTSCHLAND AG, VICE PRESIDENT REAL ESTATE FINANCE/ INVESTMENT FUNDS,
CREDIT MANAGER AT DEKABANK FRANKFURT AND CREDIT MANAGER REAL
ESTATE FINANCE AT HELABA FRANKFURT. DIPLOMA IN INTERNATIONAL BUSINESS
ADMINISTRATION



RAN LAUFER - NON-EXECUTIVE DIRECTOR

FORMER POSITIONS INCLUDE CEO OF ADO PROPERTIES, DEPUTY CEO OF GRAND CITY PROPERTIES S.A. AND CHIEF OFFICER OF MARKETING AND SALES OF AIRPORT CITY LTD.

MBA



MARKUS KREUTER - INDEPENDENT DIRECTOR

SPECIALIZED IN REAL ESTATE DEBT ADVISORY THROUGH HIS OVER 18 YEARS OF EXPERIENCE IN AMONG OTHERS NATIONAL DIRECTOR DEBT ADVISORY AT JLL, HEAD OF GERMAN COMMERCIAL REAL ESTATE LENDING AT DEUTSCHE BANK, GROUP HEAD OF DEBT FUNDING AT CA IMMO. DEGREE IN REAL ESTATE ECONOMICS



ALL COMMITTEES ARE IN PLACE WITH INDEPENDENT MEMBERS IN PLACE

AUDIT COMMITTEE

(MAINTAINING THE INTEGRITY
OF THE FINANCIAL
STATEMENTS AND INTERNAL
SYSTEMS CONTROLLING THE
FINANCIAL REPORTING
PROCESSES)

RISK COMMITTEE

(ASSESSING, MONITORING AND MITIGATING ANY POTENTIAL RISK AND KEEPING ANY POSSIBLE FAILURE TO MINIMUM)

NOMINATION COMMITTEE

(IDENTIFYING SUITABLE CANDIDATES FOR DIRECTOR POSITIONS AND EXAMINING THEIR SKILLS AND CHARACTERISTICS)

REMUNERATION COMMITTEE

(DETERMINING AND RECOMMENDING REMUNERATION POLICY FOR THE BOARD AND SENIOR MANAGEMENT)

ESG/CSR COMMITTEE

(REVIEWING SHAREHOLDER
PROPOSALS AND
RECOMMENDATIONS THAT
RELATE TO MATTERS OF
CORPORATE SOCIAL
RESPONSIBILITY)

IT/ CYBER SECURITY COMMITTEE

(PROTECTING THE CONFIDENTIALITY AND INTEGRITY OF MANAGEMENT INFORMATION AND DATA ACROSS ALL BUSINESS PROCESSES)

ADDITIONAL OVERSIGHT PROVIDED BY THE ADVISORY BOARD



DR. GERHARD CROMME - CHAIRMAN OF THE ADVISORY BOARD

DR. CROMME HAS A LONG AND IMPRESSIVE TRACK RECORD WITH TOP POSITIONS IN GERMANY'S BLUE CHIP COMPANIES, INCLUDING CHAIRMAN OF THE SUPERVISORY BOARD OF SIEMENS, CHAIRMAN OF THE EXECUTIVE BOARD AND CHAIRMAN OF THE SUPERVISORY BOARD OF THYSSENKRUPP, AS WELL AS MEMBERSHIP ON THE SUPERVISORY BOARDS OF OTHER LEADING COMPANIES SUCH AS VOLKSWAGEN, LUFTHANSA, ALLIANZ, BNP PARIBAS, E.ON AND AXEL SPRINGER AND CURRENTLY CO-CHAIRMAN OF THE SUPERVISORY BOARD OF ODDO BHF GROUP. IN ADDITION, DR. CROMME HOLDS THE GERMAN DISTINCTION COMMANDER'S CROSS OF THE ORDER OF MERIT AND THE FRENCH DISTINCTION GRAND OFFICER OF THE LEGION OF HONOR.



YAKIR GABAY - ADVISORY BOARD DEPUTY CHAIRMAN

DEPUTY CHAIRMAN, FOUNDER OF THE GROUP IN 2004. WAS PREVIOUSLY THE CHAIRMAN & MANAGING PARTNER OF AN INVESTMENT COMPANY WHICH MANAGED OVER \$30 BILLION OF ASSETS, AND BEFORE THAT THE CEO OF THE INVESTMENT BANKING OF BANK LEUMI. MBA, BA IN ACCOUNTING/ECONOMICS, AND CPA



CLAUDIO JARCZYK- ADVISORY BOARD MEMBER

JOINED THE GROUP'S ADVISORY BOARD SINCE 2013. SERVED AS AN EXECUTIVE DIRECTOR AT BERLINHYF BANK SPECIALIZING IN REAL ESTATE FINANCING WITH A FOCUS ON INTERNATIONAL CLIENTS, AS A CHIEF INTERNATIONAL EXECUTIVE AT LANDESBANK BERLIN AND AS AN INTERNATIONAL DIVISION-DEPARTMEN MANAGER AT BAYERISCHE VEREINSBANK MUNICH. DIPLKFM. / MBA



DAVID MAIMON- ADVISORY BOARD MEMBER

MR. MAIMON WAS THE PRESIDENT AND CEO OF EL AL AIRLINES. PRIOR, MR. MAIMON WAS EVP OF CUSTOMER SERVICE, COMMERCE & INDUSTRY AFFAIRS SALES & MARKETING IN EL AL AIRLINES AND SERVED AS A DIRECTOR IN VARIOUS COMMERCIAL COMPANIES SUCH AS LEUMI GEMEL LTD, HEVER AND SUN D'OR INTERNATIONAL AIRLINES. MEA



MANAGEMENT BODY IS SUPERVISED BY THE BOARD OF DIRECTORS



BARAK BAR-HEN – CO-CEO & COO (CO-CHIEF EXECUTIVE OFFICER AND CHIEF OPERATING OFFICER)

SINCE 2020 IN THE MANAGEMENT OF AROUNDTOWN AND ITS SUBSIDIARIES.

TEL AVIV UNIVERSITY, LLB AND CERTIFIED ATTORNEY



EYAL BEN DAVID – CFO (CHIEF FINANCIAL OFFICER)
SINCE 2008 IN THE MANAGEMENT OF AROUNDTOWN AND ITS
SUBSIDIARIES.
MBA AND CPA



OSCHRIE MASSATSCHI – CCMO (CHIEF CAPITAL MARKETS OFFICER)
SINCE 2013 IN THE MANAGEMENT OF AROUNDTOWN AND ITS SUBSIDIARIES.
BA HONOURS IN INTERNATIONAL BUSINESS



KLAUS KRÄGEL – CDO (CHIEF DEVELOPMENT OFFICER)
SINCE 2020 IN THE MANAGEMENT OF AROUNDTOWN AND ITS SUBSIDIARIES.
CERTIFIED DEGREE IN REAL ESTATE FROM HANNOVER CHAMBER OF COMMERCE



SENIOR MANAGEMENT



MARKUS NEURAUTER - HEAD OF COMMERCIAL OPERATIONS

BEFORE JOINING THE GROUP HE WAS A BOARD MEMBER OF STRABAG AG AND CEO OF RAIFFEISEN EVOLUTION, RESPONSIBLE FOR PROJECT DEVELOPMENT IN 11 EUROPEAN COUNTRIES WITH A DEVELOPMENT VOLUME OF MORE THAN €2BN. MR. NEURAUTER COVERS MORE THAN 30 YEARS OF EXPERIENCE IN REAL ESTATE. MASTERS DEGREE IN ECONOMICS



NIKOLAI WALTER- HEAD OF ASSET & PROPERTY MANAGEMENT

20 YEARS EXPERIENCE IN THE REAL ESTATE INDUSTRY. BEFORE JOINING THE GROUP, WAS A MANAGING DIRECTOR OF FORTRESS INVESTMENT GROUP, RESPONSIBLE FOR THE ASSET MANAGEMENT OF THE GERMAN COMMERCIAL WITH A MARKET VALUE OF ε 5.6 BN. ALSO HELD POSITIONS AT DEUTSCHE BANK GROUP INCLUDING HEAD OF ASSET MANAGEMENT GERMANY AT DEUTSCHE ASSET AND WEALTH MANAGEMENT. MBA AND DEGREE IN REAL ESTATE ECONOMICS



MILAN ARANDELOVIC - COO OF HOTEL DIVISION

MR ARANDELOVIC HAS 25 YEARS OF EXPERIENCE IN THE INTERNATIONAL HOSPITALITY SECTOR; BEFORE JOINING THE GROUP, HE HELD REGIONAL ROLES WITHIN HILTON IN EUROPE. IN THIS ROLE HE OPERATED HOTELS FROM BUDGET SECTOR TO LUXURY. MR. ARANDELOVIC HOLDS A BACHELOR FROM THE RENOWNED ECOLE HOTELIERE DE LAUSANNE AND AN MSC OF STRATHCLYDE UNIVERSITY.



BRIGITTE SCHMITT - HEAD OF SHOPPING MALL DIVISION

BEFORE JOINING THE GROUP MRS. SCHMITT HAS BEEN 12 YEARS WITH ECE - EUROPEAN MARKET LEADER FOR SHOPPING CENTERS AND WITH DTZ WHERE HER TEAM WAS TWICE AWARDED THE CEE PROPERTY MANAGEMENT TEAM OF THE YEAR AWARD. DEGREE IN BUSINESS MANAGEMENT AND ADMINISTRATION - FROM THE UNIVERSITY OF WÜRZBURG.



JELENA EBNER - HEAD OF TRANSACTION MANAGEMENT

MS. EBNER WORKED FOR HUDSON ADVISORS AND LATER AT DUNDEE INTERNATIONAL AS AN ASSET MANAGER. COMING FROM A PROPERTY MANAGEMENT BACKGROUND, JELENA HAS EXPERIENCE IN ALL ASSET TYPES. BA AND TRAINING AS REAL ESTATE MANAGER



ALFRED KANDL - HEAD OF CONSTRUCTION MANAGEMENT

MR KANDL HAS 35 YEARS OF EXPERIENCE IN THE REAL ESTATE AND BUILDING INDUSTRY. HE WORKED IN STRABAG AG, ONE OF AUSTRIA'S LEADING BUILDING COMPANIES, AND FURTHER WORKED IN CONTROLLING POSITIONS AT LARGE CONSTRUCTION SITES ALL OVER AUSTRIA AND CENTRAL AND EASTERN EUROPE. FROM 2003 WORKED AS HEAD OF CONSTRUCTION AT RAIFFEISEN EVOLUTION. DEGREE IN ENGINEERING



ALON LEVY - HEAD OF DUTCH OPERATIONS

13 YEARS EXPERIENCE IN THE EUROPEAN REAL ESTATE INDUSTRY, PRIMARILY IN THE NETHERLANDS AND GERMANY. MR. LEVY JOINED THE GROUP IN 2017 AND HAS BEEN MANAGING THE DUTCH OPERATIONS SINCE 2020. BEFORE JOINING THE GROUP MR. LEVY WAS A MANAGER AND A BOARD MEMBER OF AN INTERNATIONAL REAL ESTATE GROUP. MBA AND CPA



CHRISTIAN HUPFER - CHIEF COMPLIANCE OFFICER

SINCE 2008 IN THE MANAGEMENT OF AROUNDTOWN AND ITS SUBSIDIARIES. IS SPECIALIZED IN TAX STRUCTURING, FINANCIAL STATEMENT AND CASH FLOW ANALYSIS. MR. HUPFER WORKED FOR RÖVERBRÖNNER KG STEUERBERATUNGS UND WIRTSCHAFTSPRÜFUNGSGESELLSCHAFT IN THE AUDIT AND TAX DEPARTMENT. DIPLOMA OF ECONOMICS WITH A FOCUS ON TAX AND FINANCIAL AUDITING



IDAN KAPLAN - SENIOR FINANCIAL MANAGER

BEFORE JOINING AROUNDTOWN, MR. KAPLAN SERVED AS AN AUDITOR IN AN ACCOUNTING FIRM. BA IN ACCOUNTING AND BUSINESS ADMINISTRATION



SYLVIE LAGIES - HEAD OF ESG

HELD POSITIONS AS HOTEL GENERAL MANAGER, CORPORATE PROJECT MANAGER AND HEAD OF TRAINING AND DEVELOPMENT. FORMER ROLES WERE HEAD OF FRANCHISE DEVELOPMENT AND TRAINING FOR DOMINO'S PIZZA GERMANY, DIRECTOR OF BUSINESS DEVELOPMENT FOR PRECISE HOTEL COLLECTION IN GERMANY




DEVELOPMENT/BUILDING RIGHTS – HOTEL IM WASSERTURM COLOGNE PRIME CENTER



PROPERTY DESCRIPTION

☐ The hotel is situated in the prime center of Cologne's old city, not far from the main train station. The landmark property is an iconic water tower with a striking brick architecture and was once the largest water tower in Europe. The hotel offers a gym, parking facilities, restaurant and a roof top event location, providing a 360-degree panoramic view over the old city. Due to its location within the Altstadt (historic city center) the hotel lies close to many prime destinations, such as the and Cologne Cathedral. In addition, adjacent to the hotel on Kaygasse 2, 50676 Cologne, is a subway station and it is positioned just off a main inner-city boulevard providing good connectivity among others to Cologne's Exhibition






- Complete upgrade, redesign and branding to Curio

 Collection by Hilton expected to be finalized in H2 2021
- Entire fit-out will be upgraded and redesigned, making the best use of the building's architecture and history, fully integrating art and design in all aspects of the offering
- Re-imagining of the rooftop bar, creating a destination bar to attract locals & tourists, which combines well with the views
- ☐ Rooftop terrace and private dining
- Curio Collection by Hilton is a collection brand of Hilton which provides more flexibility in the fit-out etc. and provides the benefit of the Hilton booking system



DEVELOPMENT/BUILDING RIGHTS - DAVOS PROMENADE HOTEL



PROPERTY DESCRIPTION

□ Davos is one of Switzerland's most popular skiing destinations with 320 km of slopes across six main ski areas. The hotel benefits from direct access to the Parsennbahn, the funicular that provides quick access to the ski slopes and hiking trails. The hotel on Promenade 159, 7260 Davos Dorf, Switzerland has over 100 rooms, a spa area, two restaurants, and five meeting and banquet rooms. In addition, the hotel benefits from underground parking and electric vehicle charging stations. The promenade area surrounding the hotel provide a wide range of further amenities.



PROPERTY LOCATION

□ This 5-star luxury hotel is situated in the scenic Alpine town of Davos, on the central promenade next to the train station.



- ☐ The asset is receiving an upgrade through renovation and improved guest service.
- ☐ The hotel will receive a full refurbishment including upgraded fittings.
- ☐ The lobby, restaurant, bar and rooms will be fully renovated as well as enhancing the guest's experience.



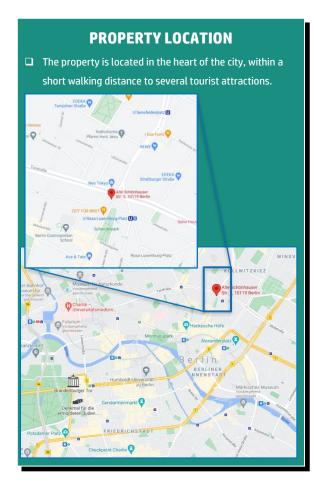
DEVELOPMENT/BUILDING RIGHTS – BERLIN PRIME CENTER MITTE ROSA-LUXEMBURG-PLATZ



PROPERTY DESCRIPTION

□ The hotel is situated in Berlin's prime central district,
Mitte, adjacent Rosa-Luxemburg-Platz, short walking
distance from Alexanderplatz. The hotel on Alte
Schönhauser Str. 2, 10119 Berlin is well connected with a
tram stop and U-bahn station in front of the asset. The
area surrounding the property is one of Berlin's most
popular districts, with a large variety of restaurants and
bars as well as many cultural venues and prime touristic
highlights, such as the nearby Museum Island and
Hackescher Höfe.





- Complete upgrade, redesign and branding according to
 Selina design expected to be finalized in 2022
- ☐ The property will receive a complete facelift including a refurbished façade.
- Entire fit-out to be upgraded with a street art inspired design theme.
- ☐ The 80+ room hotel will have a radio station, library, restaurant, kitchen, cinema, rooftop bar as well a coworking space.



DEVELOPMENT/BUILDING RIGHTS – HOTEL PARIS CITY CENTER



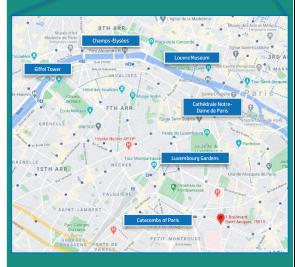
PROPERTY DESCRIPTION

□ The 4-star hotel is centrally located in the 14th arrondissement of Paris. The surrounding area has a large variety of restaurants, bars and shops and the world famous sights of the city are within close proximity. In addition, the hotel on 1-17 Boulevard Saint-Jacques, 75014 Paris, France benefits from the inner city highway connecting it well to both of the city's airports as well as being close to 2 of the cities main train stations. One of the largest conference hotels in Paris with 757 rooms and 55 meeting rooms covering 5k sqm, as well as parking facilities.



PROPERTY LOCATION

The property is located in the heart of Paris and benefits from several iconic tourist attractions located within a short distance from the asset.



- Complete renovation and refurbishment, with a dual brand, high-quality hotel operating in the asset expected to be finalized in 2023/2024
- Over 500 rooms, that are operated by Marriot, to be refurbished with upgraded bathroom and bedroom fittings. The 5,000 sqm conference center will also receive an uplift.
- ☐ The other dual brand will be an Autograph Collection by Marriott to attract leisure guests. Full refurbishment of the 249 rooms including a Spa and small meetings concept.
- ☐ Two Lobbies to be built along with a new central restaurant on the ground floor.









DEVELOPMENT/BUILDING RIGHTS – DRESDEN PRIME CENTER



PROPERTY DESCRIPTION

- Dresden Annenhöfe Project where modern meets historic city center: Creating 25k modern inner-city office space to meet the great demand
- ☐ The property is in the heart of Dresden, in close proximity to Zwinger and also provides well-connectivity through train lines and Autobahn
- It provides ample parking opportunities, multiple facilities and a large courtyard



MARKET DEMAND

- ☐ The property is located in the heart of Dresden where there is a great demand for modern office space but there is virtually no available supply to meet the demand
- This is reflected in steady rise in prime rents, reduction in vacancies and compression in yields



Source: Catella, DZ HY

VALUE EXTRACTION POTENTIAL

- Currently in the construction phase / expected completion in 2022
- 40% is pre-let to strong international tenants, further50% in advanced negotiations with strong tenants.
- ☐ The asset will be certified according to the LEED Gold certification standard.



DEVELOPMENT/BUILDING RIGHTS – BERLIN PRIME CENTER KU'DAMM



PROPERTY DESCRIPTION

□ This 7k sqm property is located on Adenauerplatz in Berlin's western prime center, Ku'Damm, an area attractive for prime retail and office and prime residential. The building has unique classic architecture and is situated on the street block corner. Various options of public transportation are available, including u-bahn and s-bahn and a large variety of bus lines, and is also near the city highway of Berlin. The surrounding area hosts many prime destinations besides Ku'Damm itself, such as the Berlin Zoo, the Kaiser Wilhelm Memorial Church and KaDeWe.



MARKET DEMAND

- The area surrounding Ku'damm is highly demanded for all asset types due to its central location and status as a prime promenade.
- □ Newly renovated or developed High-End Condominiums are especially in demand, with listings in the area reaching to well over €30k/sqm¹¹



based on a review of listings in the vicinity of the proper

DEVELOPMENT POTENTIAL

- Addition of new floors with condominiums expected to be finalized in H2 2021
- ☐ The property included a large attic that was not utilized.

 Due to the strong demand for residential condominiums in the area Aroundtown determined that the most optimal use of the space would be to convert and expand the existing attic, adding two new floors
- ☐ Condominiums have an expected value above €10k/sqm



DEVELOPMENT/BUILDING RIGHTS - FRANKFURT PRIME CENTER (MAINZER LANDSTRAßE)



PROPERTY DESCRIPTION

□ The 40-story property is an office skyscraper standing 140m tall, located in Frankfurt's prime central business district. The office center comprises 43k sqm and over 500 parking spaces. The surrounding area is characterized by various office buildings of large DAX corporations such as Deutsche Bank. Frankfurt's main train station and a subway station are in short walking distance from the asset.

MARKET DEMAND

- ☐ The office tower is located in the Bahnhofsviertel, Europaviertel and Banking District, three of the most exclusive office districts in Frankfurt.
- Achiveble average rents for the modern space in this area can reach up to €32/sqm¹¹
- New supply that is expected to be delivered to the market within the next two years have 100% pre-letting ratio²⁾
- Achievable selling prices can range between €10k/sqm to €14k/sqm¹⁾³⁾

VALUE EXTRACTION POTENTIAL

- ☐ The asset is leased to the German National Bank
 (Deutsche Bundesbank). Following the signing of the
 lease, Aroundtown undertook a full renovation and
 repositioning of the property in order to lift its potential.
- Refurbishments included new technical systems including upgrades to the IT, security, fire alarm, sprinkler and cooling systems.
- ☐ A new kindergarten area benefitting the tenants of the office building.
- ☐ The professional canteen area and underground parking garage, were also renovated, directly benefiting the large workforce of the new tenant.





1) JLL Database, 2020 3) BNP Paribas Real Estate, Office Market Germany, 2020 (data for refers to Central Station)
 3) ZIA Deutschland. 2019

DEVELOPMENT/BUILDING RIGHTS – BERLIN MEDIASPREE OFFICE DEVELOPMENT



PROPERTY DESCRIPTION

☐ The property is located in Berlin's popular central district Mediaspree, which is home to many international corporations such as the HQ of Zalando, Daimler, Universal Music and others, in the popular district Friedrichshain. The propertly lies next to the main train station Berlin Ostbahnhof, a central transportation hub serviced by many trains, including interregional and international, S-bahn, and busses. The property covers a large land plot and logistics hall, which is currently used as an event center covering 3 large halls, a galerie and an outdoor area. The district surrounding the property on Wriezener Karree 15, 10243 Berlin has a mixed use of residential, office, logistics, retail and leisure providing many amenities, and counts as one of Berlin's most popular and modern office districts. There are many prime tourist destinations situated nearby, such as the East Side Gallery, Oberbaumbrücke and Mercedes Benz Arena.

MARKET DEMAND

- ☐ The Mediaspree district is seeing strong and growing demand and has been one of Berlin's foremost urban renewal projects with some of the most modern office buildings in Berlin.
- Office Rents range from €26 to €36 per sqm¹)
- ☐ Office Vacancy in Berlin remains at historic lows, at 3.4% as of Q1 20211)
- ☐ New developments have a very high pre-let ratio. More than half of new supply that is expected to be delivered in the next 2 years is already pre-let2)



BNP Paribas Real Estate, Office Market Germany, 2020 (data refers to Mediaspree)

DEVELOPMENT POTENTIAL

- **Development of Office Campus**
- ☐ The project comprises an office campus totaling approx. 37k sqm
- Building permit received and currently in early stages of finding possible tenants. Construction will start after prelet is achieved
- Further development potential: Adjacent plot is currently leased to a DIY chain. While currently not planned, this plot may contain further potential in the future.



DEVELOPMENT/BUILDING RIGHTS - BERLIN WARSCHAUER STRAßE



PROPERTY DESCRIPTION

☐ This neighbourhood supermarket covers 4k sqm and is situated in one of Berlin's most popular districts. Friedrichshain, at Warschauer Straße, one of Berlin's main boulevards. The property on Revaler Straße 2, 10243 Berlin is walking distance from several train stations serviced by all nodes of transportation. Furthermore, there is a tram stop right in front of the asset. The surrounding district is a vibrant mixed-use area, with primarily residential and office, as well as a retail, bars, restaurants and cultural venues and includes Mediaspree. which is home to many international corporations such as the HQ of Zalando, Daimler, Universal Music and others.



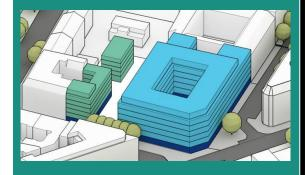
MARKET DEMAND

- ☐ The area is seeing high demand for all uses due to its strong transportation links and vibrant cultural scene.
- □ Office Rents range from €26 to €36 per sgm in the adjacent Mediaspree district1)
- ☐ Average Residential Rents for newly built in the area are above €20/sgm in rent and above €7,000/sgm in condominium sales 2)
- ☐ The area is seeing high demand for all uses due to its strong transportation links and vibrant cultural scene.



DEVELOPMENT POTENTIAL

- Re-Development into mixed-use property
- ☐ The Project comprises a mixed-use development of 25k sam.
- Project aims to maintain the supermarket as a tenant on the ground floor. Additional floors above are planned for office. Additional land on the plot, which is currently undeveloped to be developed for serviced apartments.
- Preliminary building permits on the property exists.



DEVELOPMENT/BUILDING RIGHTS – BERLIN TREPTOW-KÖPENICK – THE BREWERY PROJECT



PROPERTY DESCRIPTION

□ This office property is located in the Niederschöneweide quarter of Berlin's Treptow-Köpenick borough, which is a mix-use area surrounded of commercial as well as a residential space with the Treptower Park to the north and in the south the Berlin Adlershof Technology park, the largest science park in Germany, which is home to over 500 companies and to Berlin Humboldt University's Faculty of Science. Due to its historic use as a former brewery founded in 1882, the property has a special architecture appearance and its locations on the river banks of the river spree give this property unique characteristics




MARKET DEMAND

- Located between Treptower Park and Adlershof Science
 Park, Niederschöneweide has a strong and further
 growing market environment
- □ Average rents for both residential and commercial use in the area are around €15/sqm¹¹
- Achievable purchase/sale prices for office properties in the region can reach up to €4,000 per sqm¹)



VALUE EXTRACTION POTENTIAL

- Conversion and development into mixed use urban
 quarter. Ca 50% of building permits have been received
- ☐ The original use of the buildings have been for offices, residential, warehouse and factory
- □ Re-development potential of currently 41k sqm into around 70k lettable sqm of office (conversion as well as new built), micro/student apartments and retail while maintaining the special characteristics of the property



DEVELOPMENT/BUILDING RIGHTS – FRANKFURT MAIN CENTRAL TRAIN STATION



PROPERTY DESCRIPTION

□ The 22-storey office tower covers 20k sqm and is situated adjacent to Frankfurt's main central train station and thus is well connected by public transport as well as its location just off Mainzer Landstraße, Frankfurt's main inner-city road, providing good access to the surrounding districts and the highway system. The area surrounding the property is a popular office location.



MARKET DEMAND

- ☐ The office tower is located at the corner of

 Bahnhofsviertel, Europaviertel and Banking District, three

 of the most exclusive office districts in Frankfurt.
- Achiveble average rents for the modern space in this area can reach up to €32/sqm¹¹
- □ New supply that is expected to be delivered to the market within the next two years have 100% pre-letting ratio²⁾
- Achievable selling prices can range between €10k/sqm to
 €14k/sqm¹⁾³⁾

VALUE EXTRACTION POTENTIAL

- □ Capex for repositioning and renting at market rents:
- Aroundtown is upgrading the building (façade, technical parameters, fit out etc.)
- Following the completion of the repositioning process,
 Aroundtown plans to certify the asset according to the
 LEED Gold certification standard.



JLL Database, 2020 3) BNP Paribas Real Estate, Office Market Germany, 2020 (data for refers to Central Station)
 3) ZIA Deutschland. 2019

DEVELOPMENT/BUILDING RIGHTS – HILTON BERLIN PRIME CENTER GENDARMENMARKT



PROPERTY DESCRIPTION

- ☐ The 4 star Hilton Hotel is located in the heart of Berlin on Gendarmenmarkt, a prime tourist, residential and commercial center with historical & cultural landmarks and excellent connectivity & transportation options
- Only 1/3 of the space produces most of the rent. The huge lobby area, the long entry drive way facing the most expensive location in Berlin and overground parking garage are producing a fraction of the rent



1) Angermann, Office Market Berlin Q4 2019 2) BNP Paribas Real Estate, Office Market Germany, 2020

MARKET DEMAND

- □ The asset's district "Mitte" is Berlin's top office district with highest rents in the city¹⁾. Average office rents in Gendarmenmarkt range between €26-€36 per sqm¹⁾
- Demand is the highest for modern office space with virtually zero vacancy in Mitte²⁾. New supply comes with high pre-letting ratio for any new developments, leaving little or no availability after completion²⁾
- Mitte is the largest hotel cluster of Berlin, more than half of the branded hotels are located there³⁾ with
 Alexanderplatz particularly in great demand⁴⁾
- Mitte is also the gravity center of Berlin's residential market with the highest rents and prices in the city⁵⁾



3) Horwath HTL, Hotel Chains Market Germany: Snapshot Berlin, 2018 4) Deloitte, Berlin's Hotel Market

VALUE EXTRACTION POTENTIAL

- Overground parking garage: Conversion of 18k sqm parking space into high-end serviced apartments/hotel rooms can be integrated into the hotel's operational systems (short-term living)
- Driveway & Lobby: The most prestigious side of the hotel facing Gendarmenmarkt is used as a long-stretched driveway and huge lobby. Conversion into additional 2k sqm prime leisure retail/restaurants/services complementing the area's use as a destination for top culture, historic landmarks and prime gastronomy, with millions of visitors in the Gendarmenmarkt square
- Additional rooms from conversion: Unused and not producing public spaces to be converted to additional hotel rooms. Total potential of additional rooms:160-190. Due to the top tier location, each converted and added lettable sqm will produce both high rent levels of €30-€50 per sqm and value per sqm of €12k to €15k

5) Guthmann Estate, Market Report Berlin-Mitte, 2020 6) Winters & Hirsch Real Estate Database, 2019

DEVELOPMENT/BUILDING RIGHTS – BERLIN KREUZBERG/ALT-TREPTOW



PROPERTY DESCRIPTION

- The cinema center holds 7k sqm & is located across the Park Center retail/office center in a mixed use office, residential & touristic area of the district of Treptow/Kreuzberg around the corner of the Treptowers office towers. Strong connectivity is provided through its inner city location with highway, bus and S-bahn which has a direct line to the new Berlin airport
- Aroundtown acquired this property as part of the acquisition of the Park Center retail/office center across the property



MARKET DEMAND

- Located between Mediaspree and Adlershof Science Park,
 Alt-Treptow office market has a strong demand
- Average office rents in Alt-Treptow can reach up to €27 per sqm¹)
- □ Achievable purchase/sale prices for office properties in the region can reach up to €7,000 per sqm²)
- New development have a very high pre-letting ratio in this submarket. More than half of new supply that is expected to be delivered in the next 2 years are already pre-let³⁾



1) Angermann, Office Market Berlin Q4 2019 2) JLL Database, 2020 3) BNP Paribas Real Estate,
Office Market Germany, 2020 (data for refers to Mediaspree)

VALUE EXTRACTION POTENTIAL

- Conversion into an office building:
- Development into a building with 22k lettable sqm with mixed use of office and hotel/short-term let micro apartments





BERLIN ALEXANDERPLATZ: THE PRIME COMMERCIAL AND TOURIST CENTER





landmark

AT property

18% of Berlin (AT's commercial, by full value)

BERLIN POTSDAMER PLATZ: THE PRIME COMMERCIAL AND TOURIST CENTER





landmark

AT property

16% of Berlin (AT's commercial, by full value)

BERLIN KU'DAMM: THE PRIME COMMERCIAL AND TOURIST CENTER





FRANKFURT: QUALITY ASSETS IN CENTRAL LOCATIONS





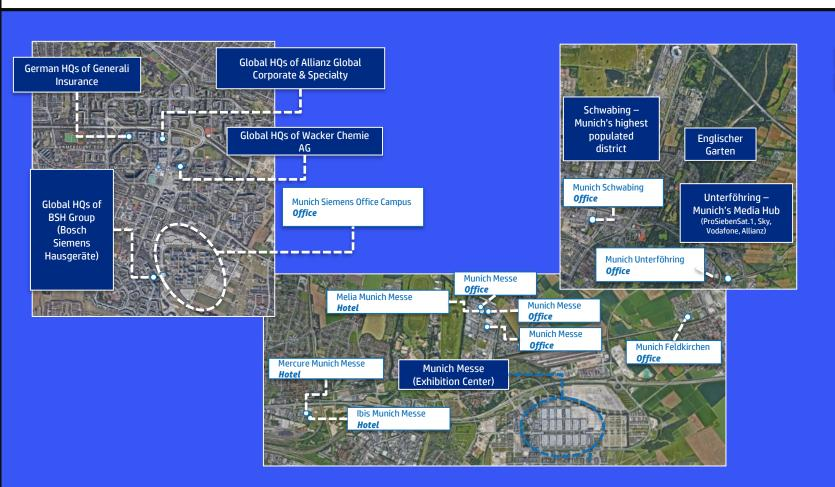
FRANKFURT: QUALITY ASSETS NEAR MAIN CENTRAL TRAIN STATION AND MESSE





MUNICH: ASSETS IN CENTRAL LOCATIONS, NEAR EXHIBITION CENTER & COMMERCIAL HUBS





landmark

AT property

90% of Munich (AT's commercial, by full value)

AMSTERDAM – CENTRALLY LOCATED HIGH QUALITY ASSETS



landmark

AT property





68% of Amsterdam (AT's commercial, by full value)



HAMBURG – WELL PLACED ACROSS GERMANY'S SECOND-LARGEST CITY





landmark

AT property



DRESDEN – PRIME ASSETS IN HISTORIC CITY CENTER





landmark

AT property

66% of Dresden (AT's commercial, by full value)

LEIPZIG – CENTRALLY LOCATED TOP TIER ASSETS AT HAUPTBAHNHOF





landmark

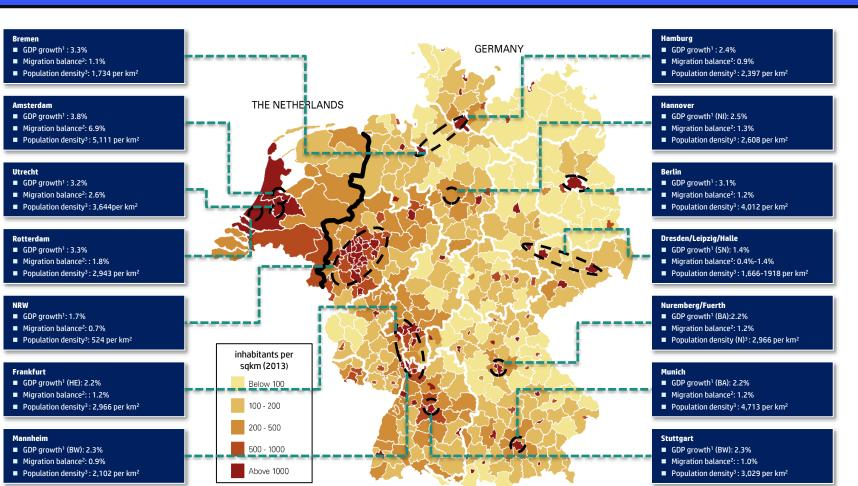
AT property





REGIONAL MARKET OVERVIEW





1) GDP Growth: 2017.
Data from the respective federal state is used in case city data is not available – NL provisional figures

2)Migration balance: Average annual migration balance 2013-2016, domestic & foreign migration

3) Population density: Residents per Sqk (2016/NL 2017)

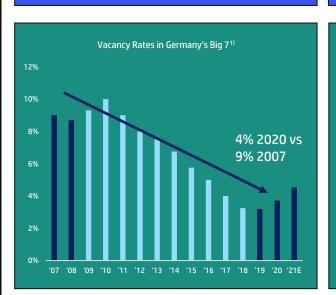
OFFICE MARKET GERMANY – HISTORICALLY LOW VACANCIES AND STABLE RENTS





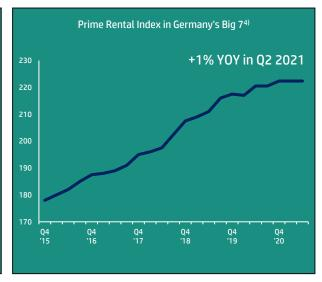
PRE-LET RATIOS INCREASED FURTHER DURING THE LOCKDOWN PERIOD







TAKE-UP IN TOP 8 DURING Q2 2021 IS 20% ABOVE Q2 2020 3)



Sources: 1) DZ HYP German Real Estate Market reports – 2018/2019 & 2019/2020 – Bulwiengesa, DZ BANK Research forecasts) & JLL, Germany Office Market Overview, January 2021 2) CBRE Research, Germany Sector Outlook, October 2020 / February 2021 3) BNP Paribas Real Estate 4) JLL, Germany Office Market Overview, July 2021, January 2021, October 2020 and July 2020. Own calculations applied based on the data provided. Germany Big 3 is Berlin, Frankfurt, Munich, Cologne, Dusseldorf, Hamburg, Germany Top 5 is Berlin, Frankfurt, Munich, Cologne, Dusseldorf, Essen, Hamburg, Leipzig

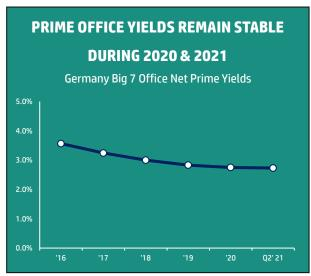
OFFICE MARKET GERMANY – SUPPORTIVE VALUES

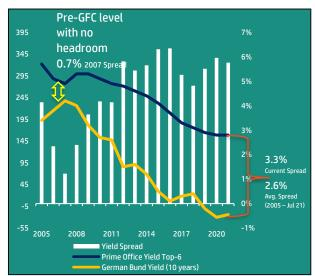


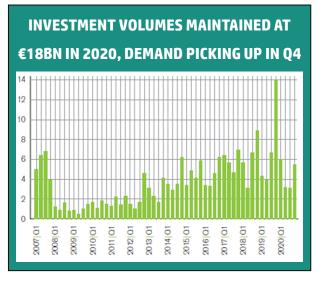
RECENT MARKET DEALS SHOW THE SUSTAINED HIGH DEMAND IN GERMAN OFFICE REAL ESTATE

CONTINUOUS STRONG DEMAND
SUPPORTED BY HISTORICALLY LARGE
SPREAD OF PRIME OFFICE YIELDS TO
GOVERNMENT BOND YIELDS

INVESTMENT VOLUMES REMAIN HIGH, WELL ABOVE GFC LEVELS

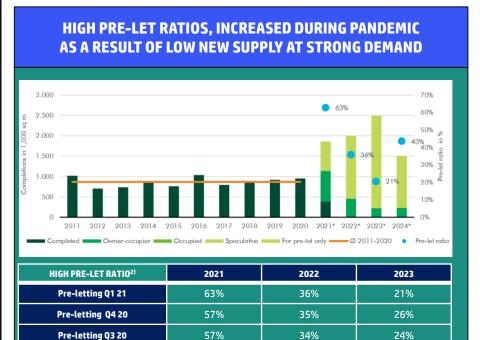






OFFICE MARKET COMPARED TO PREVIOUS CRISIS AND RECOVERY





57%

57%

Source: CBRE Research, Germany Sector Outlook, April 2021, Company adjusted

Pre-letting Q2 20

34%

33%

22%

GERMAN OFFICE VACANCY DEVELOPMENT 2007 vs 2020e VERY LOW VACANCIES ENSURE THAT THE MARKET IS CURRENTLY WELL POSITIONED TO SUSTAIN A DOWNTURN Vacancies in the top-7 locations on record low levels. substantially lower than in 2007 pre-2008/2009 crisis 2020e Berlin Dussel-Frank-Ham- Cologne Munich Stutt-Top-7 furt burg dorf gart Source: DZ HYP German Real Estate Market reports - 2018/2019 & 2019/2020 - Bulwiengesa, DZ BANK Research forecasts

DUTCH OFFICE MARKET – LOW VACANCIES AND STABLE RENTS

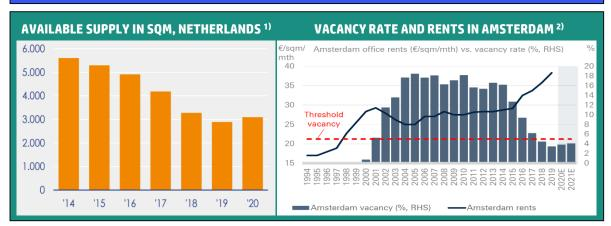


<u>DUTCH OFFICE MARKET MAINTAINS ITS ATTRACTIVENESS DURING THE PANDEMIC</u>

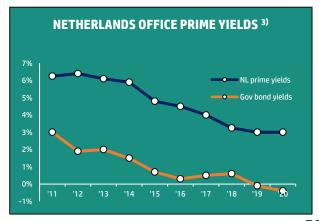
Demand for high quality office space is high and supply is still scarce. New letting was lower due to delay in relocation decisions.

Rents and values were stable during the pandemic thanks to the strong fundamentals

VACANCIES ARE SIGNIFICANTLY BELOW THE PAST YEARS, ONLY INCREASED
SLIGHTLY DURING THE PANDEMIC



PRIME YIELDS WERE STABLE DURING THE
PANDEMIC, DRIVEN BY STRONG
FUNDAMENTALS, WITH A LARGE SPREAD
OVER GOV BOND YIELDS

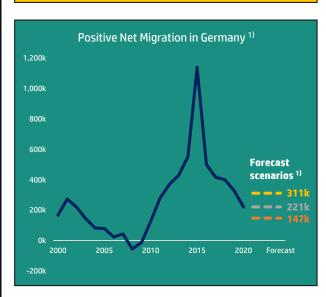


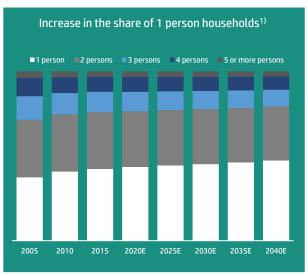


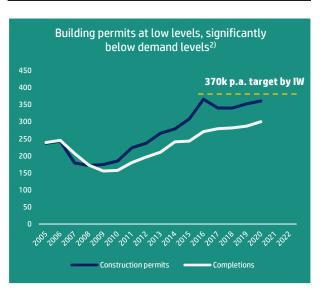


REDUCTION OF HOUSEHOLD SIZE RESULTS IN HIGH DEMAND







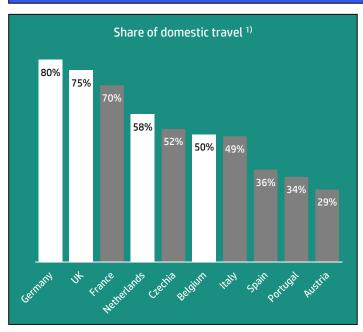


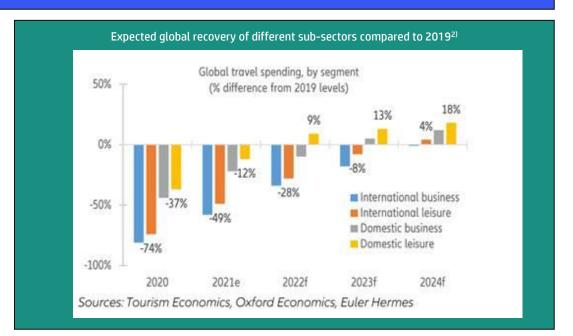




HIGHEST SHARE OF DOMESTIC TRAVEL SUPPORTS FAST RECOVERY IN GERMANY

Domestic travel is expected to recover faster while it will take longer for international travel to recover. Thanks to its high share of domestic travel, the lag in international travel has a reduced impact on Germany's, UK's and NL's recovery







IMPORTANT:

This presentation has been provided for information purposes only and is being circulated on a confidential basis. This presentation shall be used only in accordance with applicable law, e.g. regarding national and international insider dealing rules, and must not be distributed, published or reproduced, in whole or in part, nor may its contents be disclosed by the recipient to any other person. Receipt of this presentation constitutes an express agreement to be bound by such confidentiality and the other terms set out herein. This presentation includes statements, estimates, opinions and projections with respect to anticipated future performance of the Group ("forward-looking statements"). All forward-looking statements contained in this document and all views expressed and all projections, forecasts or statements relating to expectations regarding future events or the possible future performance of Aroundtown SA or any corporation affiliated with Aroundtown SA (the "Group") only represent the own assessments and interpretation by Aroundtown SA of information available to it as of the date of this document. They have not been independently verified or assessed and may or may not prove to be correct. Any forward-looking statements may involve significant risks and uncertainties and should not be read as guarantees of future performance or results and will not necessarily be accurate indications of whether or not such results will be achieved. No representation is made or assurance given that such statements, views, projections or forecasts are correct or that they will be achieved as described. Tables and diagrams may include rounding effects. This presentation is intended to provide a general overview of the Group's business and does not purport to deal with all aspects and details regarding the Group. Accordingly, neither the Group nor any of its directors, officers, employees or advisers nor any other person makes any representation or warranty, express or implied, as to, and accordingly no reliance should be placed on, the accuracy or completeness of the information contained in the presentation or of the views given or implied. Neither the Group nor any of its directors, officers, employees or advisors nor any other person shall have any liability whatsoever for any errors or omissions or any loss howsoever arising, directly or indirectly, from any use of this information or its contents or otherwise arising in connection therewith. Aroundtown SA does not undertake any obligation to publicly release any revisions to these forward-looking statements to reflect events or circumstances after the date of this presentation.

The information contained in this release is based on a thorough and detailed review, analysis and estimation performed by Aroundtown SA based on existing public sources of data and does not take into consideration ongoing discussions with tenants. As a result of the continuously changing economic environment impacted by the coronavirus pandemic and the ensuing uncertainty in the market, the liquidity risk of tenants may vary significantly from Aroundtown's current estimations and the eventual impact of the covid-19 pandemic could be quite different from existing estimates.